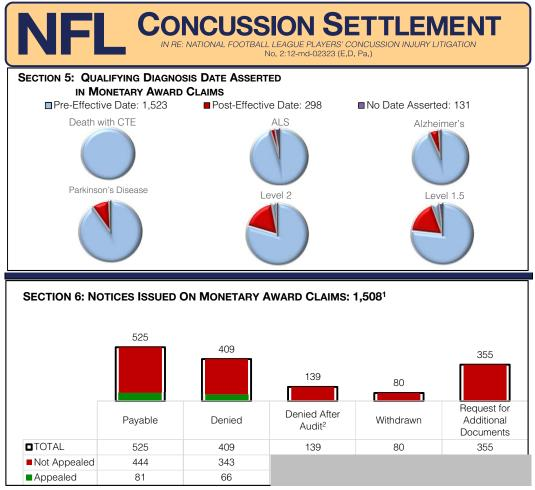
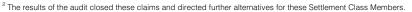


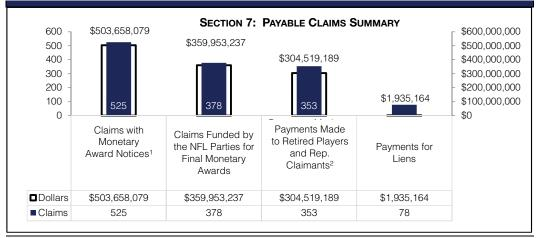
1

BrownGreer PLC



¹ Section 6 counts all Monetary Award claims that have received a notice after claim processing. Claims receiving multiple notices are counted only once based on the most recent notice issued. The number of appealed notices reflects only claims that have been appealed on the most recent notice issued. For a cumulative total of all appeals, see Section 9.





¹ The dollars and number of claims shown are the number of notices issued before holdbacks for potential Derivative Claimants, common benefit fees, liens and any determinations on appeals.

²The dollars reflected here include payments to third-party funders that have accepted rescission of prohibited assignments they had with Settlement Class Members.

© 2018 BrownGreer PLC

NFL SETTLEMENT PROGRAM SUMMARY REPORT (As of 8/6/18)

IN RE: NATIONAL FOOTBALL LEAGUE PLAYERS' CONCUSSION INJURY LITIGATION No. 2:12-md-02323 (E.D. Pa.)										
SE	SECTION 8 STATUS OF MONETARY AWARD CLAIMS (BASED ON LAST NOTICE OR ACTION ON CLAIM)									
		CTE	ALS	Alzheimer's Disease	Parkinson's Disease	Level 2	Level 1.5	Unknown Qualifying Diagnosis	Total	%
1.	In Review Process at Claims Administrator	1	0	6	1	3	2	2	15	<1%
2.	Notice Will Issue Tomorrow	0	2	10	1	11	13	3	40	2%
3.	Needs Special Master Statute of Limitations Review	3	7	9	4	2	4	0	29	1%
4.	Last Notice was for Incomplete Claim Package ¹	2	1	19	4	15	37	26	104	5%
5.	Ready for Review by AAP	3	1	49	11	36	51	0	151	8%
6.	Last Notice was Award Notice ²	2	0	14	3	10	14	0	43	2%
7.	Last Notice was Denial Notice ³	0	0	15	7	38	48	11	119	6%
8.	On Appeal Now ⁴	0	0	0	0	8	12	1	21	1%
9.	In Audit Investigation ⁵	1	0	8	0	56	66	30	161	8%
10.	In Audit-Failure to Provide Information	0	0	0	1	39	57	0	97	5%
11.	Adverse Audit Report with the Parties for Review	0	0	0	0	0	0	0	0	0%
12.	Adverse Audit Report Awaiting Response from Those Audited	0	0	35	0	3	21	0	59	3%
13.	Adverse Audit Report with the Special Masters for Review	0	0	0	0	91	126	3	220	11%
14.	Denied After Audit ⁶	0	0	0	0	72	67	0	139	7%
15.	Final Denial	7	1	25	2	47	108	67	257	13%
16.	Withdrawn	0	0	10	1	42	22	4	79	4%
17.	Ready for Next Month's Payment List	0	0	14	6	4	4	16	44	2%
18.	On this Month's Payment List	2	0	7	4	3	5	0	21	1%
19.	Paid ⁷	63	29	122	68	24	47	0	353	18%
20.	Total Claim Packages Submitted	84	41	343	113	504	704	163	1,952	100%

CONCUSSION SETTLEMENT

1. The Program has issued notices to 1,330 incomplete claim packages, which is 71% of all Level 1.5 and Level 2 claims and 54% of all other claims.

2. For details on all claims receiving an Award Notice and the dollar values assigned, see Sections 7 and 11.

3. For details on all denied claims, including the denial reasons, see Section 10.

4. For details on all appeals filed by Settlement Class Members and the NFL parties, see Section 9.

5. The Program has audited 1,079, or 54%, of all claims, including 403 claims removed from audit and put back into the claims review process, 258 claims currently in Audit Investigation, 279 claims on Adverse Audit Reports with the Parties or Special Masters for Review or awaiting a response from those audited and 139 claims denied after audit.

6. The results of the audit denied these claims and directed further alternatives for these Settlement Class Members.

7. For total dollars paid to or on behalf of these Settlement Class Members, see Part 5 of Section 11.

© 2018 BrownGreer PLC

NFL SETTLEMENT PROGRAM SUMMARY REPORT (As of 8/6/18)

	IN RE: NATIONAL FOOTE	BALL LEAGUE PLAYERS' No. 2:12-md-02323 (E	CONCUSSION INJURY LI D. Pa.)	TIGATION		
SECT	SECTION 9 STATUS OF ALL APPEALS ON MONETARY AWARD CLAIMS					
	Status ¹	Appealed by Class Member	Appealed by NFL Parties	Total		
Α.	Payable Claims	13	85	98		
1.	Appeal Filed and in Preliminary Steps	0	4	4		
2.	Appellee's Opposition Memo Not Received	2	9	11		
3.	Appellee's Opposition Memo Received	1	18	19		
4.	Remanded to Claims Administrator	2	0	2		
5.	With Special Masters for Decision	0	6	6		
6.	Result Upheld on Appeal	6	34	40		
7.	Result Overturned on Appeal	1	2	3		
8.	Closed or Withdrawn ²	1	12	13		
В.	Denied Claims	95	0	95		
1.	Appeal Filed and in Preliminary Steps	2	0	2		
2.	Appellee's Opposition Memo Not Received	15	0	15		
3.	Appellee's Opposition Memo Received	2	0	2		
4.	Remanded to Claims Administrator	48	0	48		
5.	With Special Masters for Decision	4	0	4		
6.	Result Upheld on Appeal	19	0	19		
7.	Result Overturned on Appeal	0	0	0		
8.	Closed or Withdrawn ²	5	0	5		
C.	TOTAL APPEALS	108	85	193		

NC CONCUSSION SETTLEMENT

¹ Co-Lead Class Counsel has filed statements in 22 of the Appeals across multiple statuses in the Appeals Process.

2 These are appeals we are no longer processing because (1) the appealing party withdrew or (2) it was closed after being in audit.

© 2018 BrownGreer PLC

NFL SETTLEMENT PROGRAM SUMMARY REPORT (As of 8/6/18)

4



No. 2:12-md-02323 (E.D. Pa.)

1.	Reason Claim Denied	Notices
1.		
	Death with CTE Claims	7
	(a) Death Occurred After Final Approval	3
	(b) Death Occurred Before 7/7/14 but Qualifying Diagnosis Was After Final Approval	1
	(c) Death Between 7/7/14 & 4/22/15; Qualifying Diagnosis was greater than 270 Days From Death	1
	(e) Appeals Advisory Panel Denial - Diagnosis Made by Inappropriate Physician	0
	(f) Appeals Advisory Panel Denial - Not Death with CTE	0
	(g) Complete Claim Package Never Provided by Class Member	2
2.	ALS Claims	1
	Complete Claim Package Never Provided by Class Member	1
3.	Alzheimer's Disease Claims	43
	(a) Appeals Advisory Panel Denial - Diagnosis Made by Inappropriate Physician	8
	(b) Appeals Advisory Panel Denial - Not Alzheimer's Disease	34
	(c) Physician Not Qualified to Sign Diagnosis Physician Certification Form	1
	(d) Complete Claim Package Never Provided by Class Member	6
4.	Parkinson's Disease Claims	9
	(a) Appeals Advisory Panel Denial - Diagnosis Made by Inappropriate Physician	4
	(b) Appeals Advisory Panel Denial - Not Parkinson's Disease	6
	(c) Complete Claim Package Never Provided by Class Member	0
5.	Level 2 Claims	91
	(a) Appeals Advisory Panel Denial - Diagnosis Made by Inappropriate Physician	8
	(b) Appeals Advisory Panel Denial - Not Level 2	64
	(c) Physician Not Qualified to Sign Diagnosis Physician Certification Form	17
	(d) Complete Claim Package Never Provided by Class Member	8
6.	Level 1.5 Claims	179
	(a) Appeals Advisory Panel Denial - Diagnsosis Made by Inappropriate Physician	17
	(b) Appeals Advisory Panel Denial - Not Level 1.5	127
	(c) Physician Not Qualified to Sign Diagnosis Physician Certification Form	12
	(d) Complete Claim Package Never Provided by Class Member	38
7.	Unconfirmed Qualifying Diagnosis - Complete Claim Package Not Provided	79
8.	TOTAL DENIAL REASONS PROVIDED ON NOTICES	418
9.	TOTAL NUMBER OF SETTLEMENT CLASS MEMBERS RECEIVING A DENIAL NOTICE	409

NFL CONCUSSION SETTLEMENT IN RE: NATIONAL FOOTBALL LEAGUE PLAYERS' CONCUSSION INJURY LITIGATION No. 2:12-md-02323 (E.D. Pa.)

SECTION 11 MONETARY AWARD PAYMENTS			
	Status by Confirmed Qualifying Diagnosis	Number	Amount
1.	Notices of Monetary Award (Dollars Shown are Before Holdbacks)	525	\$503,658,079
	(a) Death with CTE	67	\$84,548,111
	(b) ALS	30	\$86,222,484
	(c) Alzheimer's Disease	160	\$78,914,751
	(d) Parkinson's Disease	81	\$60,354,799
	(e) Level 2.0 Neurocognitive Impairment	77	\$121,087,318
	(f) Level 1.5 Neurocognitive Impairment	110	\$72,530,617
2.	Not Ready to be Included on the Next Monthly Payment List; or a Claim Hold is in Place (Dollars Shown are Before Holdbacks)	126	\$175,231,912
	(a) Death with CTE	2	\$10,160,597
	(b) ALS	1	\$9,708,412
	(c) Alzheimer's Disease	19	\$13,380,599
	(d) Parkinson's Disease	3	\$4,547,887
	(e) Level 2.0 Neurocognitive Impairment	46	\$94,452,810
	(f) Level 1.5 Neurocognitive Impairment	55	\$42,981,607
	Ready to be Included on the Next Monthly Payment List (Dollars Shown are Before Holdbacks)	25	\$10,326,566
	(a) Death with CTE	0	\$0
	(b) ALS	0	\$0
	(c) Alzheimer's Disease	12	\$3,539,379
	(d) Parkinson's Disease	6	\$4,320,359
	(e) Level 2.0 Neurocognitive Impairment	4	\$1,484,914
	(f) Level 1.5 Neurocognitive Impairment	3	\$981,913
4.	Claims in the Payment Process (Dollars Shown are After Holdbacks)	21	\$11,645,248
	(a) Death with CTE	2	\$360,205
	(b) ALS	0	\$0
	(c) Alzheimer's Disease	7	\$1,428,298
	(d) Parkinson's Disease	4	\$6,822,427
	(e) Level 2.0 Neurocognitive Impairment	3	\$444,549
	(f) Level 1.5 Neurocognitive Impairment	5	\$2,589,769
5.	Paid Claims/Paid to or on Behalf of Class Members or to Lien Holders	414	\$306,953,558
	(a) Death with CTE	63	\$74,027,309
	(b) ALS	29	\$76,514,072
	(c) Alzheimer's Disease	122	\$60,566,475
	(d) Parkinson's Disease	68	\$44,664,125
	(e) Level 2.0 Neurocognitive Impairment	24	\$24,705,045
	(f) Level 1.5 Neurocognitive Impairment	47	\$25,977,327
	(g) Derivative Claimants	61	\$499,205